Boot Computer with CentOS 7.x (e.g.: CentOS 7.x) OS Installation CD/DVD.

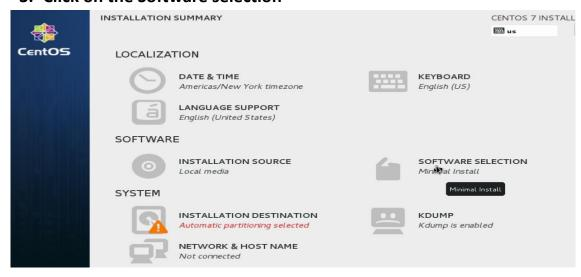
1. Select Install Centos 7.



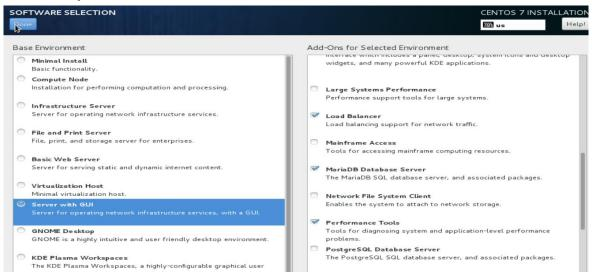
2. Language Selection



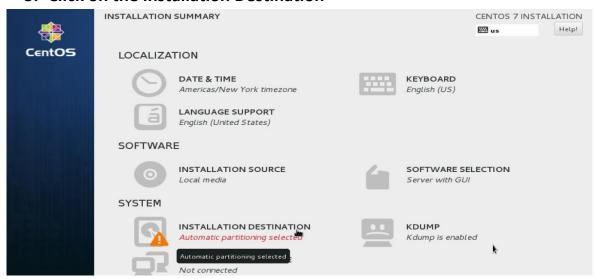
3. Click on the Software selection



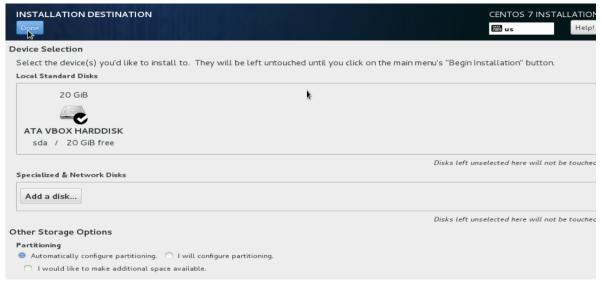
4. Select Server with GUI and select additional Packages as per your requirement



5. Click on the Installation Destination



6. Click on done or select partitioning as per your requirement.



7. Click on Begin Installation



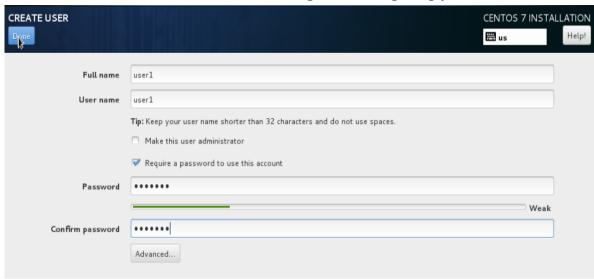
8. Click on Root Password



9. Give a root password

ROOT PASSWORD		- X	CENTOS 7 INSTALLATIOI	
	The root account is used for administering the system. Enter a password for	or the root user.		
	Root Password:			
		Weak		
Δ.	Confirm:			
*				

10. Click on User Creation for creating user and giving password



11. After installation of all Packages click on Reboot. Please remove CD/DVD and login as root by username: root and give root password