DSpace: Settings

Mukesh Pund

Principal Scientist CSIR-NISCAIR

Outline

Email contents Settings: /dspace/config/emails/

/dspace/config/dspace.cfg settings

- Email settings
- Statistics strength settings
- File upload with file / without file (true/false)
- Metadata hide
- Language Settings
- Enabling Full Text
- Other settings
- Some Features: Discover, Advance Search (Facet Search) and RSS Feed

Outline

Email contents Settings: /dspace/config/emails/

/dspace/config/dspace.cfg settings

- Email settings
- Statistics strength settings
- File upload with file / without file (true/false)
- Metadata hide
- Language Settings
- Enabling Full Text
- Other settings
- Some Features: Discover, Advance Search (Facet Search) and RSS Feed

Email contents Settings

Files email contents settings are located at: /dspace/config/emails/

There we need some attention when edit these files:

- It is accept dynamic variables by software {0}
- Commented line (by #) not display in Email
- Email subject set by (Subject:)
- Other Email contents write

Email contents Settings

Email files :

- bte_batch_import_error
- bte_batch_import_success
- change_password
- doi_maintenance_error
- export_error
- export_success
- Feedback
- flowtask_notify
- harvesting_error
- internal_error

- register
- registration_notify
- request_item.admin
- request_item.author
- submit_archive
- submit_reject
- submit_task
- Subscription
- suggest

Email contents Settings

Example of an email file (email for user registration) : /dspace/config/emails/register

```
1 # E-mail sent to DSpace users when they register for an account
2 #
 3 # Parameters: {0} is expanded to a special registration URL
 4 #
 5 # See org.dspace.core.Email for information on the format of this file.
6 #
7 Subject: DSpace Account Registration
 8 To complete registration for a DSpace account, please click the link
9 below:
10
11
   {0}
12
13 If you need assistance with your account, please email
14 dspace-help@myu.edu or call us at xxx-555-xxxx.
15
16 The DSpace Team
```

Email dspace.cfg Settings

Example of an email file (email for user registration) : /dspace/config/dspace.cfg

There are need to set jspui for sending proper dspace url link in emails

- For this find ' # "/jspui" and set webapp of your choice as the "ROOT" webapp in ' in dspace.cfg file . And set #dspace.url
 - = http://server_ip_or_name:80/jspui

Email dspace.cfg Settings

Email Server and other parameter like:

- SMTP mail server
- SMTP mail server authentication username and password (if required)
- SMTP mail server alternate port (defaults to 25)
- From address for mail

Note:

- There may be first time should be enable and verify from login in gmail that email sending by your gmail account
- There are also confirm port allow for smtp mail server in firewall (e.g.: 465/567 for gmail smtp server)

Email dspace.cfg Settings

Email Server and other parameters

```
# SMTP mail server
mail.server = smtp.example.com
# SMTP mail server authentication username and password (if required)
mail.server.username =
mail.server.password =
# SMTP mail server alternate port (defaults to 25)
mail.server.port = 25
# From address for mail
mail.from.address = dspace-noreply@myu.edu
# Name of a pre-configured Session object to be fetched from a directory.
# This overrides the Session settings above. If none can be found, then DSpace
# will use the above settings to create a Session.
#mail.session.name = Session
# Currently limited to one recipient!
feedback.recipient = dspace-help@myu.edu
# General site administration (Webmaster) e-mail
mail.admin = dspace-help@myu.edu
# Recipient for server errors and alerts
alert.recipient =
# Recipient for new user registration emails
registration.notify =
# Set the default mail character set. This may be overridden by providing a line
# inside the email template "charset: <encoding>", otherwise this default is used.
mail.charset = UTE-8
# A comma-separated list of hostnames that are allowed to refer browsers to email forms.
# Default behaviour is to accept referrals only from dspace.hostname
mail.allowed.referrers = localhost
# Pass extra settings to the Java mail library. Comma-separated, equals sign between
# the key and the value. For example:
#mail.extraproperties = mail.smtp.socketFactory.port=465, \
                        mail.smtp.socketFactory.class=javax.net.ssl.SSLSocketFactory, \
#
#
                        mail.smtp.socketFactory.fallback=false
```

Language Settings

Language settings :

/dspace/config/dspace.cfg

Find the line : webui.supported.locales = en, de

(where en=US English and de=German languge)

```
# comment out this line if you disable Discovery
plugin.named.org.dspace.app.webui.json.JSONReguest = \
        org.dspace.app.webui.discovery.DiscoveryJSONRequest = discovery,\
        org.dspace.app.webui.json.SubmissionLookupJSONRequest = submissionLookup.\
        org.dspace.app.webui.json.UploadProgressJSON = uploadProgress,\
        org.dspace.app.webui.handle.HandleJSONResolver = hdlresolver
### i18n - Locales / Language ####
# Default Locale
# A Locale in the form country or country language or country language variant
# if no default locale is defined the server default locale will be used.
default.locale = en
# All the Locales, that are supported by this instance of DSpace
# A comma-separated list of Locales. All types of Locales country, country language, country language variant
# Note that the appropriate file are present, especially that all the Messages x.properties are there
# may be used, e. g: webui.supported.locales = en, de
webui.supported.locales = en, de
```

Copy contents from :

Messages.properties_de at

https://github.com/DSpace/dspace-api-lang/blob/master/src/mai n/resources

Create new file **Messages.properties_de** and paste

Put this file at: /dspace/webapps/jspui/WEB-INF/classes

And restart Apache-Tomcat

Also other files need to be translated (for Submission Form, Licence, News, Emails and Help Files. **_LOCALE** field replace with **_de**) :

[DSpace]/modules/jspui/src/main/resources/Messages_LOCALE.properties [DSpace]/config/input-forms_LOCALE.xml [DSpace]/config/default_LOCALE.license should be pure ascii [DSpace]/config/news-top_LOCALE.html [DSpace]/config/news-side_LOCALE.html [DSpace]/config/emails/change_password_LOCALE [DSpace]/config/emails/feedback LOCALE [DSpace]/config/emails/internal_error_LOCALE [DSpace]/config/emails/register_LOCALE [DSpace]/config/emails/submit_archive_LOC/LE [DSpace]/config/emails/submit_reject_LOCALE [DSpace]/config/emails/submit task LOCALE [DSpace]/config/emails/subscription_LOCALE [DSpace]/config/emails/suggest_LOCALE [DSpace]/jsp/help/collection-admin_LOCALE.html [DSpace]/jsp/help/index_LOCALE.html [DSpace]/jsp/help/site-admin_LOCALE.html

Language Menu bar display:

:	☆ Zur Startseite	Auflistung nach 👻 Hilfe	Suche	Anmelden: - Language -
DSpa Bilde	Space JSP ace ermöglicht ur r, Filme, Audioda hren Sie mehr	PUI nd erhält einfachen und offenen Zugagn zu aller aten und Datensammlungen	n Arten digitaler Inhalte, z. B. T	Text,
DSp	pace Authorization			

e.g.: with Hindi language

Prepare html entity of Hindi Unicode by software or online tools and prepare Messages.properties_hi or replace existing Messages.properties

(Online Tool: http://unicode.online-toolz.com/tools/unicode-htmlentities-convertor.php)

DSpace JSPUI

डीस्पेस सभी प्रकार के चित्र, चलती छवियों, एम. पी. ई. जी. और डेटा सेट पाठ सहित डिजिटल सामग्री आसानी से संरक्षित और बिना बाधा के प्रकाशन कराता है



DSPACE

Learn More

DSpace Authorization

डीस्पेस काम कर रहा है

मेरे विश्वविद्यालय अनुसंधान के हमारे डिजिटल रिपॉजिटरी में आपका स्वागत है!यहाँ अधिक समाचार प्रदर्शन किया जा सकता है

Full Text Search

Change in file /dspace/config/dspace.cfg, find these lines

-1 = unlimited (Integer.MAX_VALUE)

search.maxfieldlength = 10000

Change 10000 to -1

And re-run : /dspace/bin/dspace filter-media

And

/dspace/bin/dspace index-discovery

```
# Maximum number of terms indexed for a single field in Lucene.
# Default is 10,000 words - often not enough for full-text indexing.
# If you change this, you'll need to re-index for the change
# to take effect on previously added items.
# -1 = unlimited (Integer.MAX_VALUE)
search.maxfieldlength = 10000
```

```
##### Fields to Index for Search #####
```

```
# DC metadata elements.qualifiers to be indexed for search
# format: - search.index.[number] = [search field]:element.qualifier
# - * used as wildcard
```

Other Settings in dspace.cfg

Making file uploading compulsory/optional by submitter: Set parameter value true (for compulsory) or false (for optional)

webui.submit.upload.required = true

(If set false then submitter skip file uploading)

Metadata value hiding from normal user (only visible to Administrator): To designate a field as hidden, add a property here in the form:

metadata.hide.SCHEMA.ELEMENT.QUALIFIER = true

e.g.: metadata.hide.dc.description.provenance = true

Other Settings in dspace.cfg

File handle server display in item list page view:

/dspace/config/dspace.cfg (set ip address or dns instead of localhost)

```
# Canonical Handle URL prefix
# By default, DSpace is configured to use http://hdl.handle.net/
# as the canonical URL prefix when generating dc.identifier.uri
# during submission, and in the 'identifier' displayed in JSPUI
# item record pages.
# If you do not subscribe to CNRI's handle service, you can change this
# to match the persistent URL service you use, or you can force DSpace
# to use your site's URL, eq.
#handle.canonical.prefix = ${dspace.url}/handle/
# Note that this will not alter dc.identifer.uri metadata for existing
# items (only for subsequent submissions), but it will alter the URL
# in JSPUI's 'identifier' message on item record pages for existing items.
#
# If omitted, the canonical URL prefix will be http://hdl.handle.net/
handle.canonical.prefix = http://localhost:8080/jspui/handle/
# CNRI Handle prefix
handle.prefix = 123456789
```

```
# Directory for installing Handle server files
handle.dir = ${dspace.dir}/handle-server
```

Other Settings in dspace.cfg

File handle server display in item list page view:

- /dspace/config/dspace.cfg (set ip address or dns instead of localhost)
- http://hdl.handle.net/123456789/3 Will display like
 http://localhost:80/jspui/handle/123456789/3

Please use this identifier to cite or link to this item	http://hdl.handle.net/123456789/3
Title:	Digital Libraries
Authors:	Pund, Mukesh
Issue Date:	2008
URI:	http://hdl.handle.net/123456789/3
Appears in Collections:	Lecture Notes and Presentation

DSpace Discovery

After indexing Discover (set in cron-job), display discovery in Home page and left side of search

/dspace/bin/dspace index-discovery

Indexing optimize

/dspace/bin/dspace index-discovery -o

:	🔒 Home	Browse 👻 Help		Search DSpace	Sign on to: - Language-
	More e	exciting news to appear here			
	is is a DSpac	default installation			
	•	v configured by installing modified			
JSPs,	and altering t	he site configuration.			
Сс	ommunit	ties in DSpace	Discover		
Cho	ose a commu	inity to browse its collections.	Author	Date issued	
8		nformation Sciences 1	author, Ist	1992	

DSpace Discovery

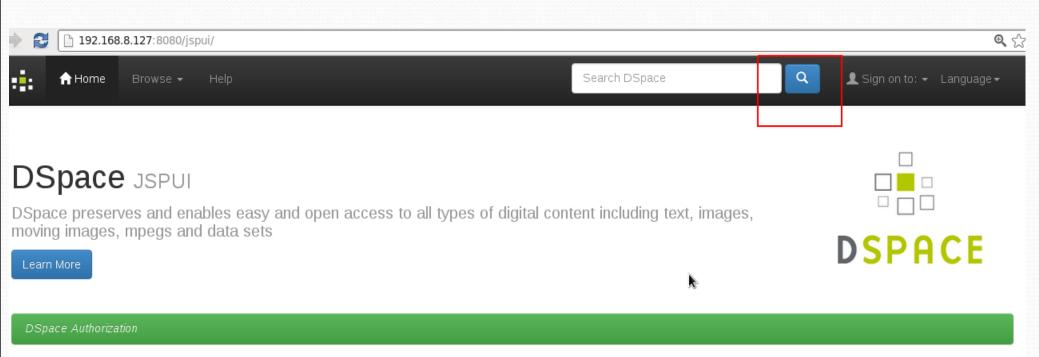
DSpace Discovery

The Discovery Module enables faceted searching & browsing for your repository
Although these techniques are new in DSpace, they might feel familiar from other platforms like Aquabrowser or Amazon, where facets help you to select the right product according to facets like price and brand

More Details: https://wiki.duraspace.org/display/DSDOC4x/Discovery

DSpace Advance Search (Facet Search)

For normal search click on Search Icon



DSpace Advance Search ...

Result will be display as:

	192.168.8.127:8080/jspui/simple-search?query=		€ , ☆
:	♠ Home Browse - Help	Search DSpace	L Sign on to: - Language -
Learn	More		DSPACE

DSpace Authorization

Search	Discover				
Search: All of DSpace 🔻	Author				
for Go Start a new search	Pund, Mukesh	1			
Add filters:	Date issued				
Use filters to refine the search results.	2008	•			
Title Equals Add	2000				
Results/Page 10 ▼ Sort items by Relevance ▼ In order Descending ▼ Authors/record All ▼ Update					
	*				

Advance Search (Facet Search).....

In Advance Search also correcting spell check

2 192.168.8.127:8080/jspui/simple-s	earch?query=	G
🔒 Home Browse 🗸 Help	Search DSpace	Sign on to: - Language-
Learn More		DSPACE
DSpace Authorization		
Search	earch value	Discover
Search: All of DSpace 🔻		Author
for	Go Start a new search	Pund, Mukesh
Add filters: Use filters to refine the search results.	Add more Filter as (Facet Sea	Date issued
Title Equals	Add	orting or limit result on a page
Results/Page 10 🔻 Sort items by Rel	evance In order Descending Authors/record All Update	
		k

RSS Feed

What is RSS?

- RSS stands for Really Simple Syndication
- RSS allows you to syndicate your site content
- RSS defines an easy way to share and view headlines and content
- RSS files can be automatically updated
- RSS allows personalized views for different sites
- RSS is written in XML

Why use RSS?

- RSS was designed to show selected data
- Without RSS, users will have to check your site daily for new updates. This may be too timeconsuming for many users. With an RSS feed (RSS is often called a News feed or RSS feed) they can check your site faster using an RSS aggregator (a site or program that gathers and sorts out RSS feeds)

Source: http://www.w3schools.com/rss/rss_intro.asp

Who Should use RSS?

- Webmasters who seldom update their web sites do not need RSS!
- RSS is useful for web sites that are updated frequently, like:
 - News sites Lists news with title, date and descriptions
 - Companies Lists news and new products
 - Calendars Lists upcoming events and important days
 - Site changes Lists changed pages or new pages

Source: http://www.w3schools.com/rss/rss_intro.asp

2

- Without RSS Feed reader display Community/Collection, when click on RSS feed button in XML format
- If click on Subscribe (in blue color) button, this will reminder you in user email id if any update in subscribed Community/Collection

Digital Library Collection home page
Browse
Issue Date Author Title Keyword Reference No.
Subscribe to this collection to receive daily e-mail notification of new addit ons Subscribe

192.168.8.125:8080/jspui/feed/atom_1.0/123456789/3

This XML file does not appear to have any style information associated with it. The document tree is shown below.

RSS feed reader add on search and install in Firefox browser

For Example:

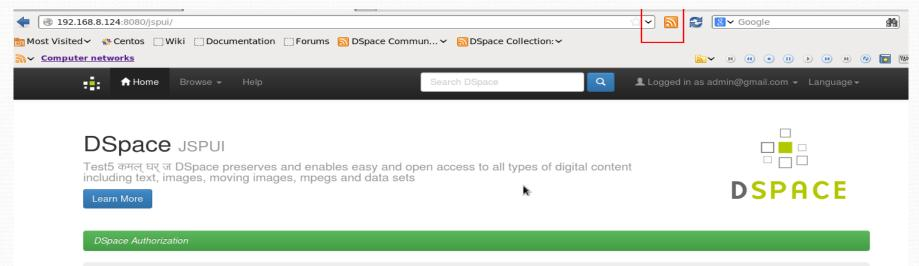
https://addons.mozilla.org/en-US/firefox/addon/simple-rss-reader-srr/

(as example some images display how to use)

• Proper configure dspace handle in dspace.cfg. Because RSS feed use this handle (here we set http://server_ip:8080/jspui/handle/)

After adding RSS feed adds on display Subscribe icon in browser url (if not display the customize tool bar), click on Subscribe button

• It is disable, if already subscribed. And display in toolbar (e.g Computer Network in image)



Click on Subscribe button

192.168.8.124:8080/jspui/feed/rss_2.0/12345678	9/3		☆ ◄	<u>9</u>	2	S∼ Goo	gle		202020202	÷	\mathbf{r}
👼 Most Visited 🗸 🔹 Centos 🔅 Wiki 🔅 Documentation	Forums 📓 DSpace Commun	✓ Space Collection: ✓									
אר <u>Computer networks</u>					×	0	•)) 🧕) н (0	۱.
Subscribe to this feed using Live											

DSpace Collection:

Test2

01/04/1999 05:30 AM

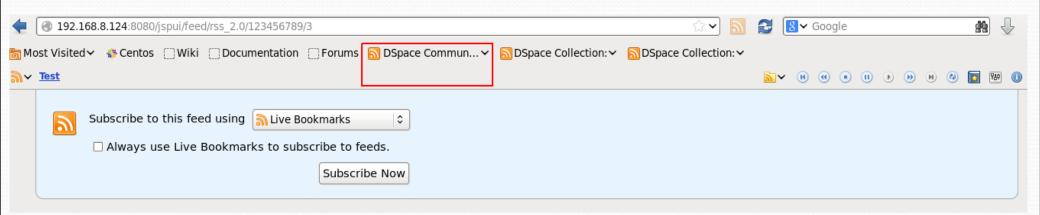
Title: Test2 Authors: Test2 Abstract: Test2 Description: Test2

<u>Test</u>

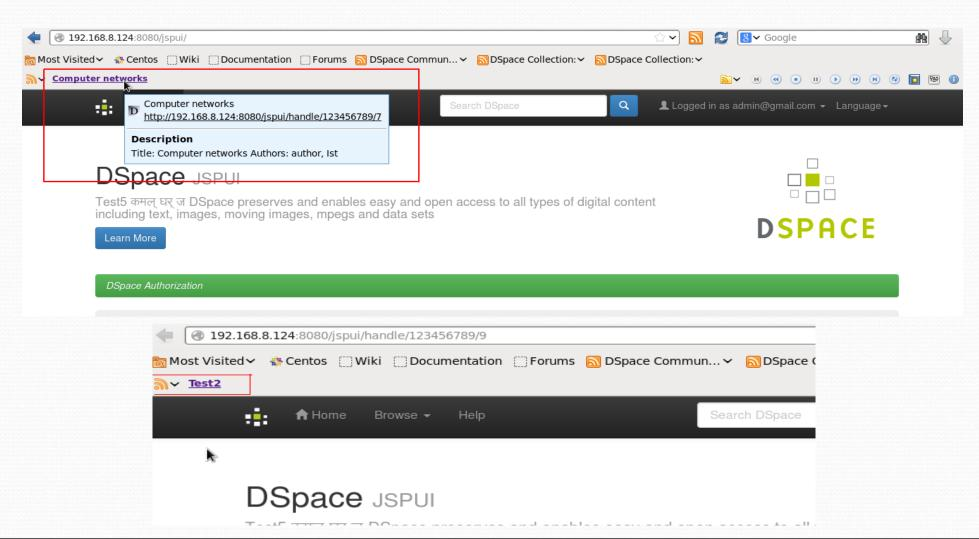
Title: Test Authors: Test, Test Abstract: Test Description: Test

After click on Subscribe button, display pop-up. After clicking Subscribe button Display in Toolbar (Bookmark Menu bar also)

Subscribe to this feed using Live Bookmarks Calculate Always use Live Bookmarks to subscribe to feeds. Subscribe Now DSpace Collection: Test2 01/04/1999 05:30 AM Title Test2 Authors Test3 Abstract Test3 Description Test3	Subscribe with Live Bookmark × Name: DSpace Collection: Folder: Bookmarks Toolbar Cancel Subscribe	
Title: Test2 Authors: Test2 Abstract: Test2 Description: Test2 Test Title: Test Authors: Test, Test Abstract: Test Description: Test		



- When hover mouse on Subscription, display details
- Below image display all subscription, which is not browse. It appears in different color





• Below image display Feed Toolbar

